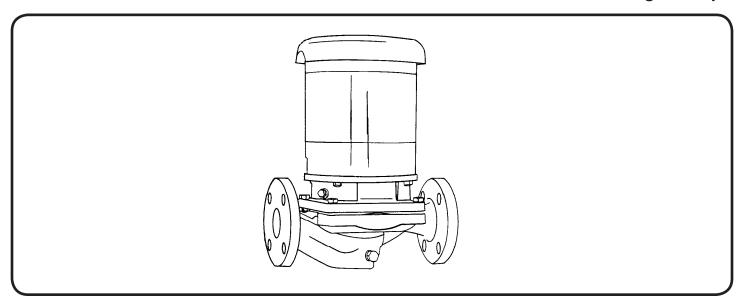


## In-Line Centrifugal Pumps



1/3 to 2 hp. - six models

Capacities to 80 GPM (5 LPS) - Heads to 110 feet. (33.5M)

Install in any position - Horizontal, vertical or on an angle.

Leak Proof Mechanical Seal - Self Adjusting - for temperatures up to 225°F.(107°C)- easy to service.

Enclosed Bronze Impeller threaded onto stainless steel motor shaft.

Balanced for smoother, quieter operation.

Replaceable casing wear ring.

Easy to service - back pull-out design allows removal of pumping assembly without disturbing piping.

Saves costly fittings.

Saves Installation time.

BURKS GB Series IN-LINE pumps are efficient, close-coupled centrifugals designed for long life service on heating and air conditioning systems, pressure boosting, liquid transfer and general industrial service. They are available in Bronze Fitted, All Iron or All Bronze construction. Standard pumps are supplied with open drip-proof motors. Three phase, totally enclosed or explosion proof motors are available to meet a variety of applications.

MAXIMUM OPERATING CONDITIONS						
TEMPERATURE (For Standard Buna-N Seal)	225°F (107°C)					
INLET PRESSURE	100 PSI (690 kpa)					
CASE WORKING PRESSURE	200 PSI (1379 kpa)					

#### **MOTORS**

Standard pump motors have open drip proof construction and are rated with jet pump service factors for continuous duty operation. Open Drip Proof motors are 56 frame size with NEMA standard mounting flange, one piece threaded stainless steel shaft and ball/ball bearing construction.

### **MOTOR INFORMATION**

60 Hz - 3500 RPM - ODP 50 Hz - 2900 RPM - ODP Single Phase: 115/230 V. Three Phase: 208-230/460 V

Voltages may differ from some suppliers. Consult factory.

### **OVERLOAD PROTECTION**

All single phase ODP and Totally Enclosed motors have built-in overload protection. All three phase motors and all explosion proof motors must be installed with a magnetic starter which provides full 3-leg protection. Failure to use correct starter and overloads will void motor warranty.

MATERIALS OF CONSTRUCTION							
PART	ALL IRON	BRONZE FITTED	ALL BRONZE				
Adapter	Cast Iron	Cast Iron	Bronze				
Casing Cast Iron C		Cast Iron	Bronze				
Shaft	#303 Stainless	#303 Stainless	#303 Stainless				
Impeller	Cast Iron	Bronze	Bronze				
Wear Ring	Steel	Bronze	Bronze				
Shaft Seal	Carbon-Ceramic		Carbon-Ceramic				
	S. Steel-Buna-N	S. Steel-Buna-N	S. Steel-Buna-N				



**PUMPS & SYSTEMS** 

SECTION 2D PAGE 1 DATE 1/06

# **Series: GB**

Performance and Selection Dimensions



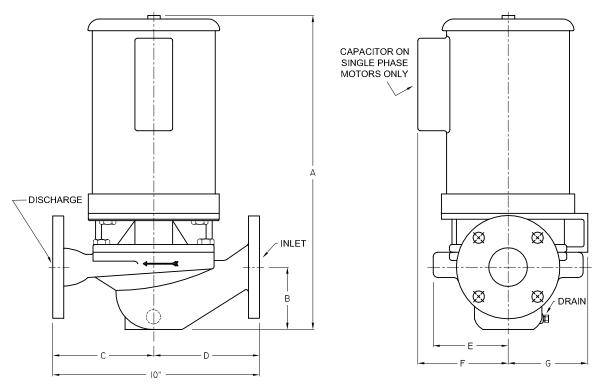
## In-Line Centrifugal Pumps

*CATALOG	H.P.	† INLET & DISCHARGE PIPE FLANGE SIZES	TOTAL HEAD IN FEET & METERS (m)								
NUMBER			20 (6.1)	30 (9.1)	40 (12.1)	50 (15.2)	60 (18.2)	70 (21.3)	80 (24.3)	90 (27.4)	100 (30.4)
		SIZES	CAPACITY IN G.P.M. (L.P.S.)								
3GB5-1½F	1/3	1½	49 (3.1)	40 (2.5)	20 (1.3)						
5GB5-1½F	1/2	1½	60 (3.8)	54 (3.4)	45 (2.8)	32 (2.0)					
7GB5-1½F	3/4	1½		65 (4.1)	60 (3.8)	53 (3.3)	42 (2.6)				
10GB5-1½F	1	1½		72 (4.5)	68 (4.3)	63 (3.9)	55 (3.5)	42 (2.6)			
15GB5-11/2F	1½	1½				76 (4.8)	72 (4.5)	65 (4.1)	55 (3.5)	40 (2.5)	
20GB5-1½F	2	1½					80 (5.0)	76 (4.8)	69 (4.3)	58 (3.7)	43 (2.7)

(\*) Catalog numbers are for pumping units with single phase motors.

For three phase motor, add prefix "3" to catalog number, Example: 33GB5-1½F

(†) Companion ANSI Class 125 Flange Kit Available



DIMENSIONS IN INCHES & MILLIMETERS (mm)										
MODEL	H.P.	1 PH - A	3 PH - A	В	С	D	Е	F	G	
3GB5-1½F	1/3	13% (352)	14% (371)	2¾ (70)	5 (127)	5 (127)	3½ (89)	57/16 (138)	4 (102)	
5GB5-1½F	1/2	14% (365)	14% (371)	2¾ (70)	5 (127)	5 (127)	3½ (89)	57/16 (138)	4 (102)	
7GB5-1½F	3/4	14% (378)	151/8 (384)	2¾ (70)	5 (127)	5 (127)	3½ (89)	5 <sup>7</sup> / <sub>16</sub> (138)	4 (102)	
10GB5-1½F	1	15% (391)	15% (397)	2¾ (70)	5 (127)	5 (127)	3½ (89)	57/16 (138)	4 (102)	
15GB5-1½	1½	16% (422)	15% (397)	2¾ (70)	5 (127)	5 (127)	3½ (89)	57/16 (138)	4 (102)	
20GB5-1½F	2	16% (422)	16¼ (413)	2¾ (70)	5 (127)	5 (127)	3½ (89)	5 <sup>7</sup> / <sub>16</sub> (138)	4 (102)	

DIMENSIONS SHOWN ARE APPROXIMATE MAXIMUM DIMENSIONS FOR STANDARD PUMPS EQUIPPED WITH ODP MOTORS.

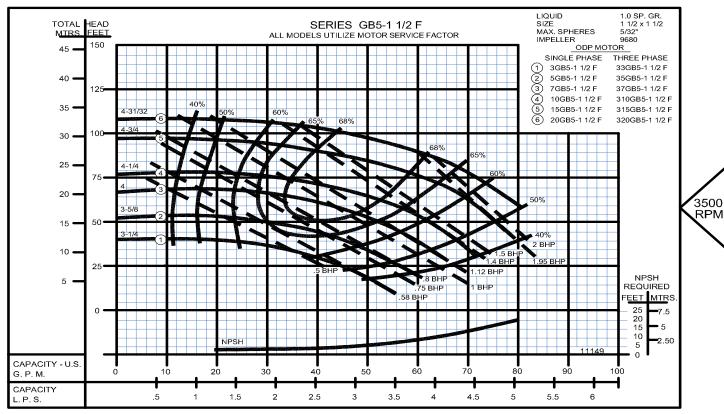
SECTION 2D PAGE 2 DATE 1/06

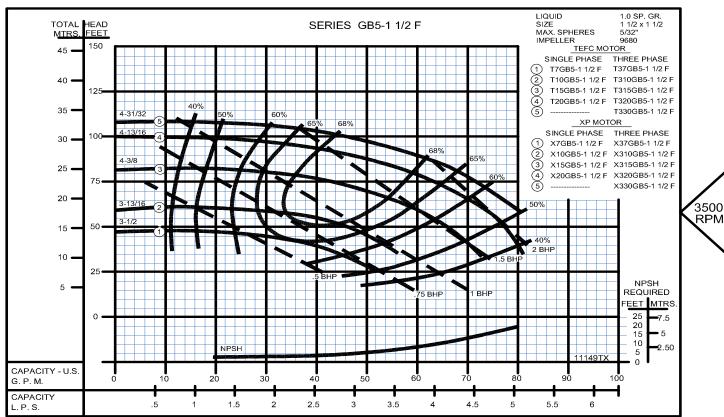






## In-Line Centrifugal Pumps





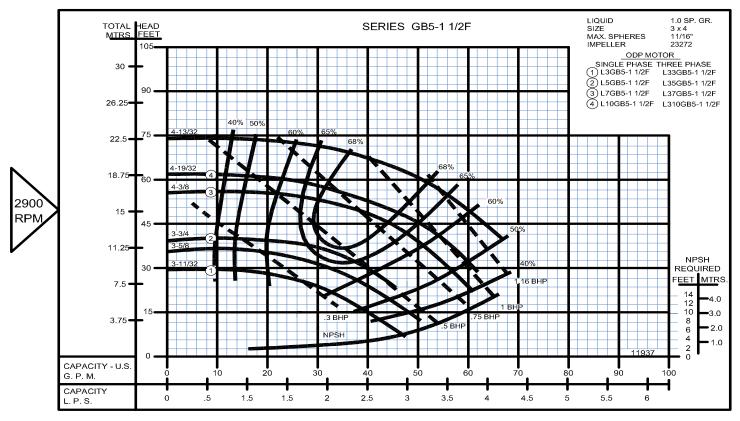


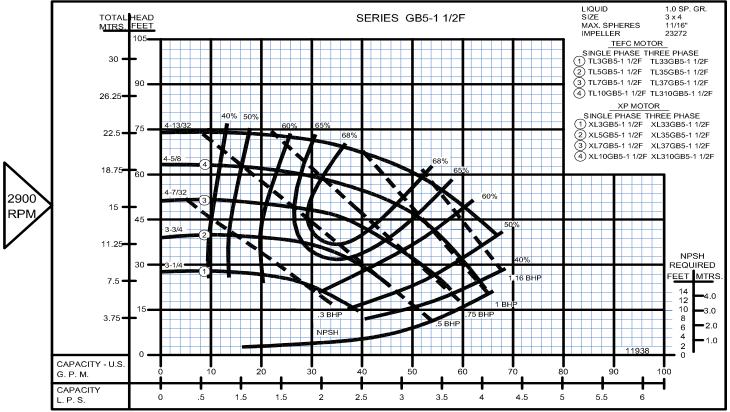
**PUMPS & SYSTEMS** 

SECTION 2D PAGE 3 DATE 1/06



## In-Line Centrifugal Pumps





SECTION 2D PAGE 4 DATE 1/06

