

MODEL 557 MANUAL DIAPHRAGM PUMP

OFFSET DRIVE SIDE INLET One Gallon Per Stroke





- ONE GALLON PER STROKE
- VOLUMES TO 30 GPM
- **POWERFUL VACUUM LIFTS**
- DRY START SUCTION LIFT TO 12'
- PUMP UP TO 50% SOLIDS
- LOW EMULSIVE & SHEER ACTION
- NON-CLOGGING FLOW-THRU DESIGN
- EASY TO SET-UP, USE, CLEAN, AND MAINTAIN
- BUILT TOUGH FOR YEARS OF SERVICE
- LONG LIFE, REINFORCED PUMP DIAPHRAGMS

EdsonModel 557 Offset Drive Side Inlet Pumps are identical to the Model 117 pumps with the added feature of the offset drive. This feature is useful when mounting the pump in an enclosure or behind a wall. It is also helpful when overhead clearance is limited. The pumps use a 32" stainless steel handle to move the diaphragm up and down with an easy back and forth lever-action motion that will pump 1 GALLON PER STROKE.

For pumping materials that required rubber and/or pump wetted surfaces with different chemical resistent properties, Edson offers aluminum and bronze versions of the pump and optional diaphragms and valves made of Nitrile, Viton and Hypalon.

With a self priming suction lift of 12 ft the 557 pumps can lift liquids that are well below the level of the pump. This feature combined with a 2" flow thru design of the diaphragm pump make it ideal for pumping liquids with large suspend solids.

"IFIT FLOWSTHRUTHE HOSE, IT WILL GOTHRUTHE PUMP."

Review the general applications listed on the next page and you will see that this pump can meet a broad range of pumping needs.

If the offset oriented drive arm and handle is not to your liking, consider Model 638.

Performance: Static Suction Lift 15ft./4.57m Dry Suction Lift 12ft./3.65m Dishcarge Head 15t./4.577m Max Volume 30 GPM/76 LPM* *at 30 Strokes Per Min. Ports Size: Inlet Inlet 2" or 1 1/2" Male NPT Discharge 2" or 1 1/2" Female NPT
Construction: Pump BaseChoice of: (Wetted Parts) Anodized Aluminum Marine Grade Bronze
Diaphragms & ValvesChoice of: Nitrile Viton® Hypalon®
Hardware MaterialStainless Steel
113/6" (28.9cm) 17"/8" (20cm)

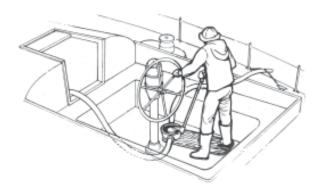
Description	Material	Port Sz	•	Order No
			Lb / Kg	
Offset Drive Side Inlet	Aluminum	2"	18 / 8.1	557AL-200
Offset Drive Side Inlet	Aluminum	1 1/2"	18 / 8.1	557AL-150
Offset Drive Side Inlet	Bronze	2"	42 / 19	557BR-200
Offset Drive Side Inlet	Bronze	1 1/2"	42 / 19	557BR-150
Options				
Diaphragm & Valves	Viton®			230-1130V
Diaphragm & Valves	Hypalon®			230-1130H
	**			

Viton® and Hypalon® is a registered trademark of DuPont Dow Elastomers



APPLICATIONS Edson Portable Diaphragm Pump Kits are the most popular of all Edson manual pumps due to their size, capacity, and versatility. They are used for the collection and transfer of waste liquids and pumping liquids with suspended solids. They are capable of handling liquids with large suspended solids without clogging, to prime from dry starts, and to run dry. These basic performance features combined with The One Gallon Per Stroke performance make them applicable to a very diverse list of applications.

MARINE APPLICATIONS The 165AL-30-200 can be used as a bilge pump, holding-tank pump, wash-down pump, makeshift shower—or all of the above! But its greatest value to the blue water sailor is it ability to pump faster than a scared man with a bucket.



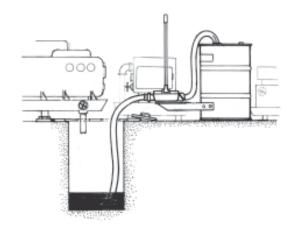
MARINE

Bilge Pumps Emergency Dewatering Boatyard Utility Pump Oil Spill Cleanup Pump out Holding Tanks

INDUSTRIAL

Sump Pump-Outs Slurry Transfer Abrasive Pumping Oil Spill Cleanup Groundwater Removal

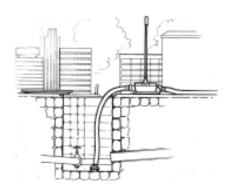




ENVIRONMENTAL

Tank Pumpouts
Grease & Oil Collections
Skimming Pumping
Asbestos Cleanups
Oil-Water Separation
Oil Spill Cleanup

MARINE



MUNICIPAL & UTILITY

Meter Pit Dewatering Manhole Dewatering Sewage Collection & Transfer Waste Water Skimming Drain Clean-out Utility Trunk Pump Fly Ash Cleanups Containment Transfer

