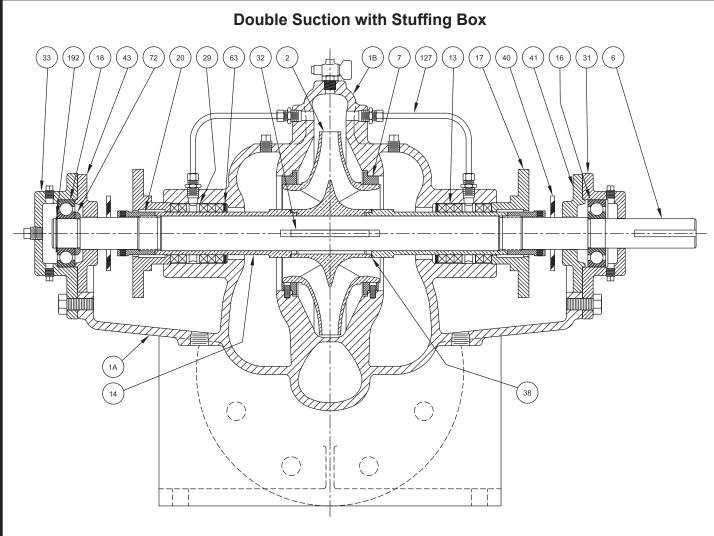
Models L1, L2, L3, L4, L5, L6 Bulletin 1200



www.cranepumps.com

Split Case Pumps - Horizontally Mounted



Item No.	Name of Part	Item No.	Name of Part
1A	Lower Half Casing	* 32	Impeller Key
1B	Upper Half casing	33	Bearing Housing (Outboard)
* 2	Impeller	* 38	Shaft Sleeve Gasket
* 6	Pump Shaft	40	Deflector (Liquid)
* 7	Casing Ring	41	Bearing Cap (Inboard)
‡ *8	Impeller Ring (Not Shown)	43	Bearing Cap (Outboard)
* 13	Packing	63	Stuffing Box Bushing
* 14	Shaft Sleeve	69	Lock Washer
* 16	Ball Bearing (Inboard)	72	Thrust Collar
17	Split Gland	* 73	Casing Gasket - Suction Side (Not Shown)
* 18	Ball Bearing (Outboard)	* 73A	Casing Gasket - Discharge Side (Not Shown)
20	Shaft Sleeve Nut	127	Seal Piping
29	Lantern Ring	192	Retaining Ring (Bearing)
31	Bearing Housing (Inboard)		

^{*} For domestic service we recommend these parts be carried in stock as spares

SECTION 1200 PAGE 6 DATE 5/19



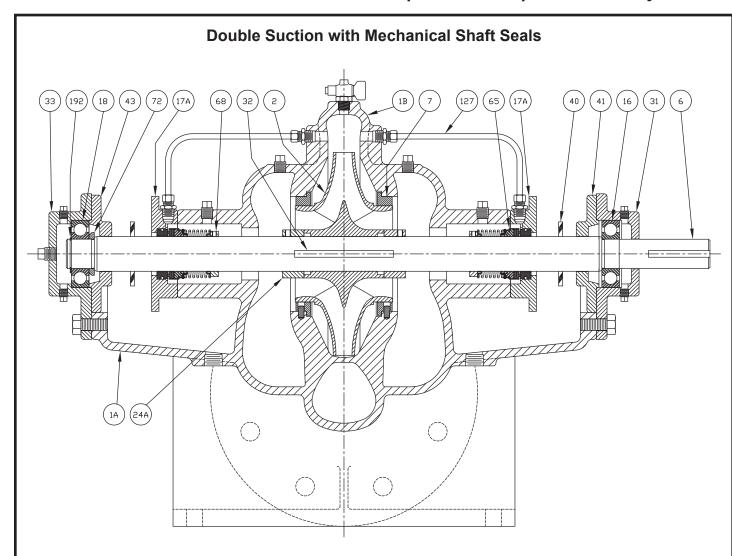
[‡] Double wearing rings furnished as standard equipment on 8" and larger pumps all other as special equipment only Seal piping (127) & Lantern Ring (29) will be furnished only when suction pressure is less than atmospheric

^{*} Recommended Spare Parts

www.cranepumps.com

Models L1, L2, L3, L4, L5, L6 Bulletin 1200

Split Case Pumps - Horizontally Mounted



Item No.	Name of Part	Item No.	Name of Part
1A	Lower Half Casing	33	Bearing Housing (Outboard)
1B	Upper Half casing	40	Deflector (Liquid)
* 2	Impeller	41	Bearing Cap (Inboard)
6	Pump Shaft	43	Bearing Cap (Outboard)
* 7	Casing Ring	* 65	Mechanical Seal
‡ *8	Impeller Ring (Not Shown)	68	Seal Collar
* 16	Ball Bearing (Inboard)	72	Thrust Collar
17A	Seal Cap	* 73	Casing Gasket - Suction Side (Not Shown)
* 18	Ball Bearing (Outboard)	* 73A	Casing Gasket - Discharge Side (Not Shown)
24A	Shaft Collar	127	Seal Piping
31	Bearing Housing (Inboard)	192	Retaining Ring (Bearing)
* 32	Impeller Key		

^{*} For domestic service we recommend these parts be carried in stock as spares

^{*} Recommended Spare Parts



PUMPS & SYSTEMS

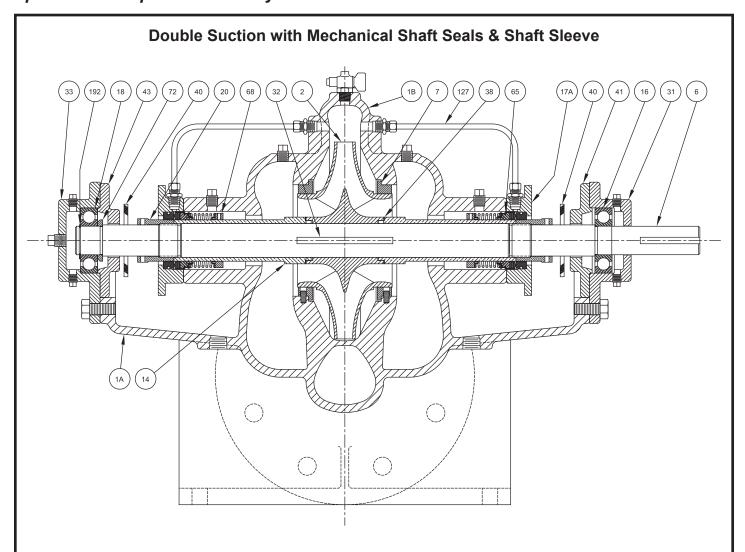
[‡] Double wearing rings furnished as standard equipment on 8" and larger pumps all other as special equipment only Seal piping (127) & Lantern Ring (29) will be furnished only when suction pressure is less than atmospheric

Models L1, L2, L3, L4, L5, L6 Bulletin 1200



www.cranepumps.com

Split Case Pumps - Horizontally Mounted



Item No.	Name of Part	Item No.	Name of Part
1A	Lower Half Casing	33	Bearing Housing (Outboard)
1B	Upper Half casing	38	Shaft Sleeve Gasket
* 2	Impeller	40	Deflector (Liquid)
6	Pump Shaft	41	Bearing Cap (Inboard)
* 7	Casing Ring	43	Bearing Cap (Outboard)
‡ *8	Impeller Ring (Not Shown)	* 65	Mechanical Seal
14	Shaft Sleeve	68	Seal Collar
* 16	Ball Bearing (Inboard)	72	Thrust Collar
17A	Seal Cap	* 73	Casing Gasket - Suction Side (Not Shown)
* 18	Ball Bearing (Outboard)	* 73A	Casing Gasket - Discharge Side (Not Shown)
20	Shaft Sleeve Nut	127	Seal Piping
31	Bearing Housing (Inboard)	192	Retaining Ring (Bearing)
* 32	Impeller Key		

^{*} For domestic service we recommend these parts be carried in stock as spares

SECTION 1200 PAGE 8 DATE 5/19



[‡] Double wearing rings furnished as standard equipment on 8" and larger pumps all other as special equipment only Seal piping (127) & Lantern Ring (29) will be furnished only when suction pressure is less than atmospheric

^{*} Recommended Spare Parts