MOTORPUMPTM — 1450 RPM 50 HERTZ, 2.5 X 2.5 X 6.5 FLG

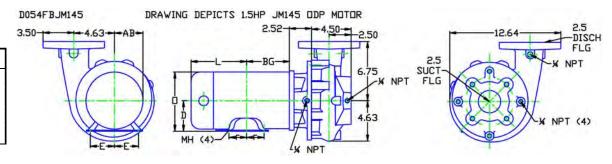


MOTOR DIMENSIONS

NEMA JM FRAME 3 PHASE 1450 RPM

HP	Туре	Frame	D	Е	F	0	AB	BG	L	МН
.75	ODP	JM143	3.50	2.75	2.00	6.72	5.87	4.75	4.70	0.34
1	ODP	JM143	3.50	2.75	2.50	6.72	5.87	5.25	5.36	0.34
.75	TEFC	JM143	3.50	2.75	2.00	7.00	6.25	4.57	5.84	0.34
1	TEFC	JM145	3.50	2.75	2.50	7.00	6.25	5.06	6.34	0.34

Dimensions are the next larger 60Hz motor derated for 50HZ operation. See C56 frame for .50 HP



ALL DIMENSIONS IN INCHES

DRAWING REPRESENTS APPROXIMATE PUMP DIMENSIONS. AUTOCAD DDRAWINGS TO SCALE AVAILABLE FROM FACTORY.

01	
Bell	
0	
6	

TOT. MTRS	AL HE	AD FEET	l		CE CL		145	O RF	PM	1.0 S.G. 70°F PUMP 53FB PUMP SIZE: 3.0 x 2.5 x 6.5 2.5 x 2.5 x 6.5		3							
15-	22-	50-										Hz	IMP. 1 MAX.	TYPE: DIA.:	6	NCLOS 5.50	ED		
_		_											IMPELLER NO.: C1156 MAX. SPHERE: 7/16 PEIcl: 1.00		7-4	-14			
12-	17-	40-																	LLERS OTORS
12	17	40-															H.F	Р.	DIA.
_	_	_															1/2	2	5.88
																	3/4	1	6.25
9-	13-	30-	6.50								``						1.0)	6.50
			6.25		``	11	5	7 6	0 ,,			***	.						
-	_	_				' '			62	6.3	3		***						
	_		5.88				`	****		"/	62	60		100	 7				
6-	9-	20-	5.38			1			*****		\nearrow	7	56	1 HP	04/	5			
_	_	_										<u>`</u>	_3/ ₂	 1					N -15 P
								7.7.1						/ HP					S H
3-	4 -	10-						•	- 1/3	111		7/	Hp						10 R
										Ab			MP						<u>F</u>
-	_	-			N	PSH F	REQ.												5 E
	GALLC MINUT	•)	2	0	4	0	6	0	8	0	10	00	1	20	14	40		⊣ o
CUBIO PER H	C METE IOUR	ERS ()	I ∠	1		9	1	4	1	8	2	2	2	27	3	32		I

054FB2TE D053FBJM145 0531450 053FB1450JM 81.002.122 M19

50 Hertz Pump & Motor Data

A 3-phase 50 Hertz Motorpump[™] can be obtained in several ways. The most common options are listed below:

- 1. Most 60 Hz pumps available from Scot Pump can be operated on a 3-phase 50 Hz 190/380V power. However, when operated on 50 Hz power, the speed is reduced by approximately 20%, and a significant reduction in performance is realized. The charts below indicate these reductions in performance.
- 2. Pumps will produce the performance indicated in the performance curves when operated on 50 Hz power. The motors for these selections can be obtained through *derated 60 Hz motors* and *wound 50 Hz motors* (see below).

Contact factory for 1 Phase applications.

Derated 60 Hz Motors

The most common practice and readily available method of obtaining a 50 Hz motor is by using the next larger 60 Hz motor and derating it to the desired horsepower on 50 Hz. We will require the country the motor is being exported to, frequency in hertz and specific voltage to ensure that a nameplate with applicable efficiency and country markings (if required) is supplied. In utilizing this practice, service factors may be derated to 1.0. Please contact the factory for approval of the rating for your specific application.

Wound 50 Hz Motors

Specially wound 50 Hz motors are available. These motors are not normally a stock item and require an extended lead time.

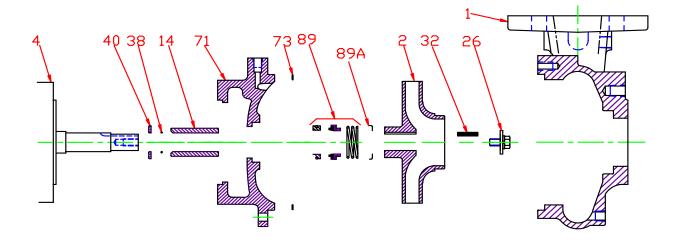
The impeller and horsepower combination sized (taking the reduction in speed into consideration) may not be suitable for operation on 60 Hz power. The increase in speed, performance and load may overload the system and the electric motors. *Pumps sized for 50 Hz operation SHOULD NOT be tested on 60 Hz*.

60 Hz Pump on 50 Hz Power								
No	No Impeller Change							
50 Hz	60 Hz	Factor						
GPM =	GPM x	0.829						
Head = Head x 0.687								
BHP =	BHP = HP x 0.569							

To Size 60 Hz Pump Using 50 Hz Data,							
Obtain 60 Hz Data As Follows:							
60 Hz	50 Hz	Factor					
GPM =	GPM x	1.2					
Head =	Head x	1.45					
BHP =	HP =	GPM x Head x SG of 3960 x Eff					

Change of Speed (RPM)						
	How Varies:	Examples				
GPM	Directly	Double RPM = $(2)(RPM) = (2)(GPM)$ Triple RPM = $(3)(RPM) = (3)(GPM)$				
Head	Square	Double RPM = $(2)(RPM) = (2)^2 = (2)(2) = (4)(Head)$ Triple RPM = $(3)(RPM) = (3)^2 = (3)(3) = (9)(Head)$				
BHP	Cube	Double RPM = $(2)(RPM) = (2)^3 = (2)(2)(2) = (8)(BHP)$ Triple RPM = $(3)(RPM) = (3)^3 = (3)(3)(3) = (27)(BHP)$				
Change of Impeller Diameter (Dia.)						
		·				
	Chan How Varies:	Examples				
GPM		· , ,				
GPM Head	How Varies:	Examples Double Dia. = (2)(Dia.) = (2)(GPM)				

Pump 53FB • Bronze • JM Frame • 1450 RPM



KEY NO.	PART NAME	PUMP NO. 53FB							
1	CASE, BRONZE, 2.5 x 2.5 FLG	130.000.220X							
2	IMPELLER, 7/8" KEYED, ENCLOSED, SPECIFY DIAMETER:								
	BRONZE	137.000.205							
4	MOTOR, JM140/180	See 60Hz Chart							
14*	SHAFT SLEEVE, BRONZE	110.000.178							
14	SHAFT SLEEVE, STAINLESS	110.000.192							
26*	IMPELLER RETAINER, STAINLESS	118.000.163A							
32*	KEY, STAINLESS	102.000.102							
38*	O-RING, SHAFT, BUNA	116.000.117							
30	O-RING, SHAFT, VITON	116.000.105							
40*	FLINGER, STAINLESS	104.000.165							
71	ADAPTER, BRONZE - JM140/180	132.000.228X							
73*	GASKET, CASE, FIBER	116.000.157							
	1½" SEALS:								
	BN-CARB/CM	101.000.168							
	VN-CARB/CM	101.000.191							
89*	VN-CARB/SIL	101.000.175							
	VN-SIL/SIL	101.000.204							
	EPDM-CARB/SIL	101.000.175B							
	EPDM-SIL/SIL	101.000.204A							
89A*	SEAL RETAINER, STAINLESS	104.000.174							
	⁰ REPAIR KITS:								
	BN-CARB/CM SEAL	118.000.344							
	VN-CARB/CM SEAL (S)	118.000.344A							
	VN-CARB/CM SEAL	118.000.344K							
	VN-CARB/SIL SEAL	118.000.344B							
	VN-SIL/SIL SEAL (S)	118.000.344F							
	EPDM-CARB/SIL SEAL	118.000.344C							
	EPDM-SIL/SIL SEAL	118.000.344D							
* DEMOT	C COMPONENTS INICI LIDED IN DEDAID KIT	•							

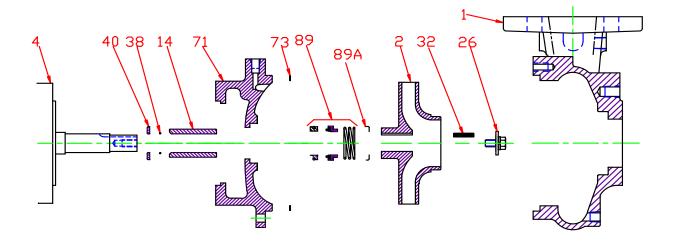
^{*} DENOTES COMPONENTS INCLUDED IN REPAIR KIT.

E054FBJM

K14 P053FB1450JM

[°] ALL REPAIR KITS INCLUDE THE BRONZE SHAFT SLEEVE EXCEPT THE (S) INDICATED, WHICH IS STAINLESS WITH VITON SHAFT O-RING.

Pump 53FB • Bronze • JM Frame • 1450 RPM



CONSTRUCTION OPTIONS				
KEY	PART NAME	ALL BRONZE		
1	Case	Bronze		
2	Impeller	Bronze		
14	Shaft Sleeve	Bronze		
26	Impeller Retaining Assy	Stainless		
32	Key	Stainless		
38	Shaft O-Ring	BUNA		
40	Flinger	Stainless		
71	Adapter	Bronze		
73	Gasket, Case	Fiber		
89	Mechanical Seal, Type 21 BN-CM	Standard		
89A	Seal Spring Retainer	Stainless		
Н	Plug, Drain	Brass		

E054FBJM

K14 C053FB1450JM